



Bluetooth Key Box

Operation Manual

Table of Contents

What's Included

Specifications	2
Features	3 - 5
Quick Start Guide	6
Unlocking / Locking	7
Key Box Installation	8


9 - 10

11 - 12

Key Box Operation Instructions

Audio and LED Indications

What's Included



Key Box x1

Operation Manual / APP Operation Instruction

Quick Guide x2



Screws Anchors x4



Mounting Screws x4

Specifications

Model Key Box

Battery Type 4 x AAA Alkaline Batteries

Battery Life Up to 3,000 times operations

Emergency Power Micro USB Jump-start

Operation Temp $-5^{\circ}\text{C} \sim 55^{\circ}\text{C}$

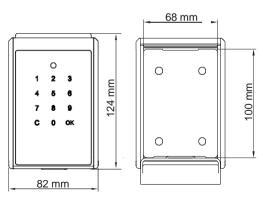
Storage Temp -10°C ~ 60°C

IP Rating IP55

Body Material Zinc Alloy, Acrylic, TPR, ABS

Weight Net: 1.2kg / Gross: 1.4kg

Unlock Mechanism Pass code / APP



Features

PIN / Bluetooth Unlock



User / Guest PIN Code

Key Box unlocks with User / Guest PIN Codeby touchpad.



Bluetooth Master PIN Code

Key Box unlocks with Bluetooth via the app.



Bluetooth User PIN Code

Mobile app can generate and shareBluetooth keys with users to unlock the Key Box.



Bluetooth Guest PIN Code

The Key Box mobile app can generate and shareBluetooth keys based on duration with guests to unlock the Key Box.

Battery



Battery Life

The Key Box can last up to 3,000 times operations with 4 AAA Alkaline battery.

Low Battery Indicator



If the battery is low, a warning beep will sound and the status indicator will also shows red light after waking up the device. The lock operates as normal immediately following the alerts. The Key Box can still operate up to 100 cycles in low battery condition.

Emergency Jump-start



If battery power is drained, connect Micro USB charging cable to a power bank then plug it onto the Micro USB jump-start port on the Lock Box to provide emergency power.

Security



APP History Records

"SUO" APP can query 40 latest records that have been operated on, any entry and exit can be immediately known.



Keypad Security Lockout

Lock will disallow any PIN entries and sound an alarm when there is a number of incorrect PIN attempt.



Auto Relock

The Key Box relocks automatically when product is closed.

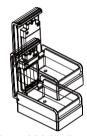


Weather Resistant

The Key Box is able to withstand weather conditions with protection against dust and water (IP55).

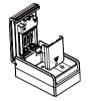
Quick Start Guide

1. Open the Lock Box



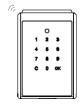
- Insert AAA Alkaline battery x4
- The LED light lights up and buzzer beeps after power on

Loosen the fixing screw and remove battery cover



Secure battery cover tightly with screw






Unlocking (Default Code: 011234)

- 1. Touch the screen to wake device up.
- 2. Key in a valid pass code.
- 3. The status indicator will light up green once unlocked.

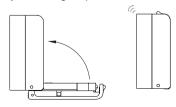
▲ The default code is 011234, if the pass code has been changed, press the new pass code.



Locking

Auto Relock

Simple close the door in place, the Key Box will lock up automatically with a long beep.

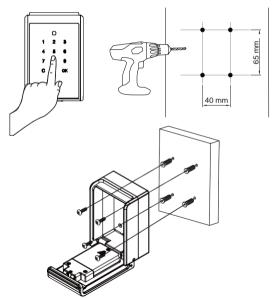


Key Box Installation

Wall-Mounted

- 1. Unlock the Key Box.
- 2. Drill holes on a wall.
- Hammer the screw anchors into the holes and mount the Key Box on the wall with the screws.

⚠ The equipment is only suitable for mounting at heights ≤ 2 m.



Key Box Operation Instructions

A Enter Administrator mode (Default code: 123456)

Press [OK] >> Administrator pass code >> [OK]

▲ The default code is 123456, if the pass code has been changed, press the new pass code.

B Change Administrator pass code

Command code 01: Change Administrator pass code

Instruction:

Enter Administrator mode >> Press Command code 0 1 >> [OK] >> New pass code >> [OK] >> New pass code >> [OK] >> [OK] >> [OK] >> [OK] >> [OK] >> [OK] |>> [OK] |>> [OK] |

(New administrator pass code: must be 6 digits)

Example:

(Original administrator pass code 123456 change to 112233) Press [OK] >> 1 2 3 4 5 6 >> [OK] >> 0 1 >> [OK] >>

112233>>[OK]>>112233>>[OK]>>[C]

Exit Administrator mode

Instruction:

Press [C] to exit administrator mode

* To perform your settings, press C to exit administrator mode.

Add/change user's unlock pass code

- Command code 02 : Add/change unlock pass code
- * User code 01~10: Stores up to 10 user codes
- Only user's pass code can be managed by touchpad

Instruction:

Enter Administrator mode >> Press Command code 0 2 >>

[OK] >> User code L L >> [OK] >> New pass code >>

[OK] >> [C] (LL=user code 01~10:

New user unlock pass code: must be 4 digits)

Example:

(Add a fifth user unlock pass code 5 6 7 8)

Press [OK] >> 1 2 3 4 5 6 >> [OK] >> 0 2 >> [OK] >> 0 5 >> [OK] >> 5 6 7 8 >> [OK] >> [C]

Delete all unlock pass codes

※ Command code 03: Delete all unlock pass codes

Instruction:

Enter Administrator mode >> Press Command code 0 3 >>

[OK] >> Press Command code 0 3 >> [OK] >> [C]

Example:

Press [OK] >> 1 2 3 4 5 6 >> [OK] >> 0 3 >> [OK] >> 0 3 >> [OK] >> 0 7 >> 0 8 >> [OK] >> 0 8 >> 0

 ** It will only delete unlock pass codes, the administrator

pass code will still exist.

Audio and LED Indications

General Mode

00110141111040			
Description	Audio and LED Indications		
Description	Button	LED Indications	Sound Effect
Touch the screen in hibemate mode to enter general mode	Lighting for 3 sec	-	1 Short beep
Press any button (except C)	Flash	-	1 Short beep
Press C to cancel	Lighting for 6 sec	-	1 Long beep
Enter the correct pass code	Lighting for 6 sec	Green LED Continuous lighting	1 Long beep
If code number is not entered within 3 seconds, it will be invalid	Lighting for 6 sec	Red LED Lighting for 1 sec	3 Short beeps
Successfully locked	Off	Green LED Off	1 Long beep
The Key Box door opens for 20 seconds	-	Red LED Continuous lighting	Continuous short beep for 20 seconds
Successfully unlocked. If the door hasn't been opened, the Lock Box relocks automatically after 20 seconds.	-	Green LED Off	1 Long beep
Typing wrong pass code	Lighting for 6 sec	Red LED Lighting for 1 sec	3 Short beeps
Unceasing entering the incorrect pass code for 5 times, the Lock Box will be blocked for 3 minutes	-	Red LED Continuous lighting	3 Short beeps
Low battery alert Warning when batteries voltage are less than 4.98V	-	Red LED Flash for 5 sec	3 Short beeps

Administrator Mode

Description	Audio and LED Indications		
	Button	LED Indications	Sound Effect
Enter Administrator mode	Lighting for 3 sec	Green LED Continuous lighting	1 Long beep
Change Administrator pass code	Lighting for 6 sec	-	1 Long beep
Exit Administrator mode	Flash	Green LED Off	1 Long beep
Add/change user's unlock pass code	Continuous Lighting	-	1 Long beep
Delete all unlock pass codes	Continuous Lighting	-	1 Long beep

Hibernate Mode

December	Audio and LED Indications		
Description	Button	LED Indications	Sound Effect
When the lock box door is opened for 20 seconds, the buzzer will short beep for 20 seconds. → After 20 seconds short beep, the Key Box will automatically enter Hibermate Mode.	-	Green LED Off	-
Unceasing entering the incorrect pass code for 5 times, the Lock Box will short beep 3 sound and blocked for 3 minutes. → After 3 minutes, the Key Box will automatically enter Hibernate Mode	-	Green LED Off	-